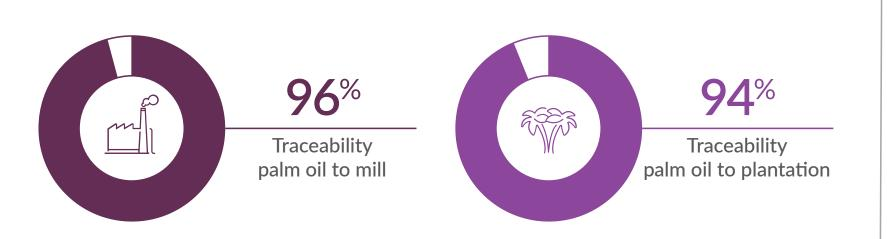
# **Palm Oil**

### 2022 Quarter 3, Updated on December 20th, 2022

\* Numbers from July - September 2022, scores calculated on data availability at cut off time.

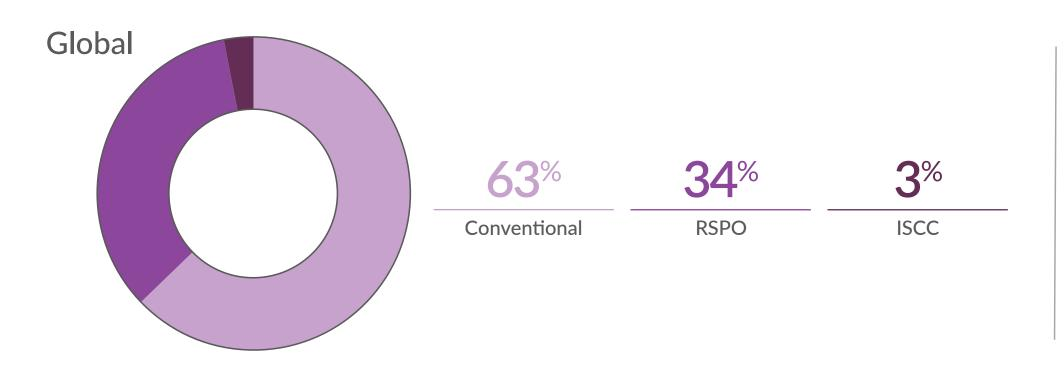
## Traceability on global & regional level\*

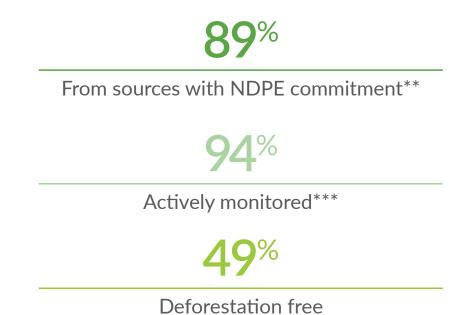
#### Global



North America	100% Palm oil to mill	98% D Palm oil to plantation
Europe	100% O  Palm oil to mill	97% Palm oil to plantation
Latin America	97% O Palm oil to mill	86% Palm oil to plantation
Asia, Middle East and Africa	90% Palm oil to mill	87% O Palm oil to plantation

### Certified volumes sourced (market driven)\*

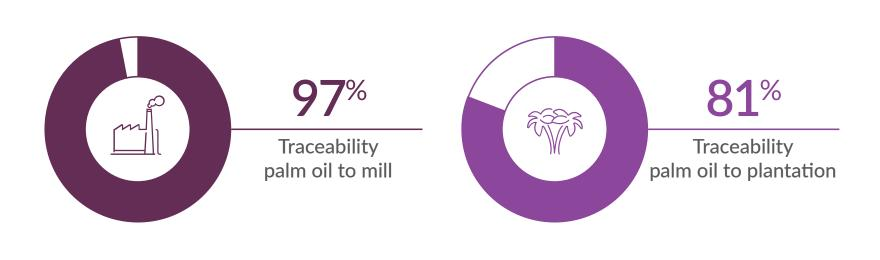




### **Palm Kernel**

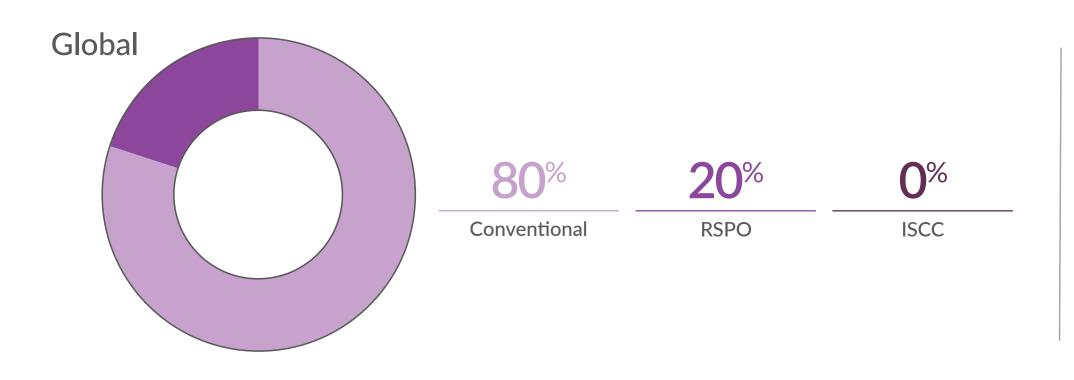
### Traceability on global & regional level\*

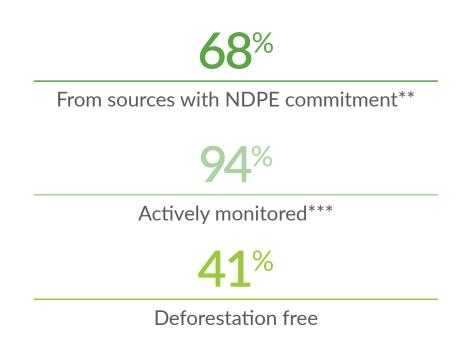
#### Global



North America	100%	88%
	Palm oil to mill	Palm oil to plantation
Europe	97%	90%
	Palm oil to mill	Palm oil to plantation
Latin America	100%	79%
	Palm oil to mill	Palm oil to plantation
Asia, Middle East and Africa	95%	74%
	Palm oil to mill	Palm oil to plantation

### Certified volumes sourced (market driven)\*





- \*\* From sources with NDPE commitment equal or stronger to set minimum requirements.
- \*\*\* Actively Monitored by Satelligence and EarthEqualizer via optical and radar satellites.

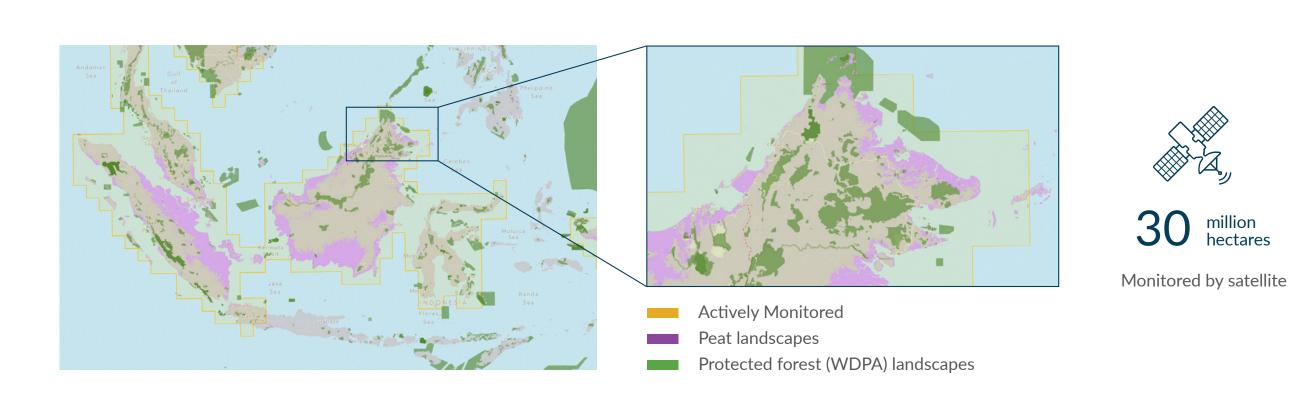
  Reporting of Land Use Change alerts on bi-weekly basis. Includes RSPO IP certified mills.

## Verification\*

Since the end of 2017 we have actively monitored Peninsula and Sabah in Malaysia using satellites.

- On a bi-weekly basis we check an area of 30 Million hectares for land use change by analyzing near real time satellite images.
- Using our powerful GIS platform combining forest and peat maps with the latest Sentinel-2 images, we are actionable on alerts and we follow up with suppliers and stakeholders if necessary.

You can find more details on the way we expand the monitored area <u>here</u>.



# Transparency

We commit to transparency in every action we take and every report we provide. You can find our way of calculating the figures shown in this dashboard in this <u>protocol</u>.



Supplying Mills

55

1492